

GUIDE FOR PARENTS BOOKING SESSIONS ON SCOPAY

This Guide provides help with the following

- View the Club calendar
- Book sessions
- Change booked sessions



All parents:

How to Manage your SCOPAY Account

How to Make Payments on SCOPAY

How to Set up **Alerts** (for low balances, new trips and products, Parents' Evening Meetings)

Parents should check with their school to see which of the following options are available to you:


How to Order Dinners Online
How to Book a Parents' Evening Meeting
How to Save Card Details / Recurring Payments

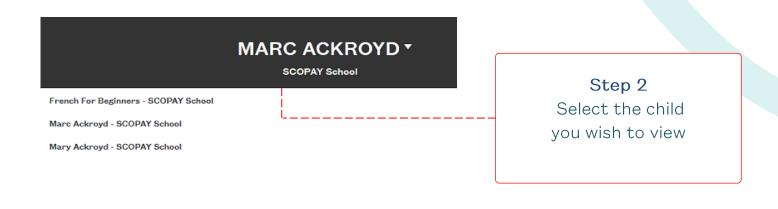


You might see slight variations to the SCOPAY layout depending on the type and size of screen display you are using.

HOW DO I VIEW THE CLUB CALENDAR?


Step 1
Go to the
www.scopay.com website
and login with your email
address and password



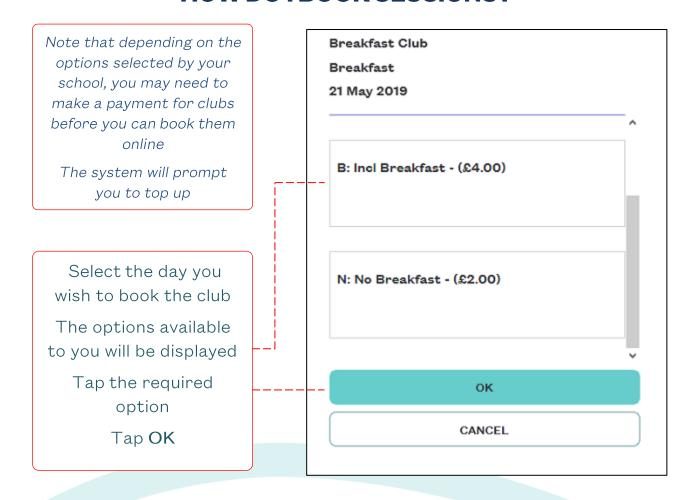




The calendar will be displayed showing sessions ordered. Note the **Key** on the left hand side.

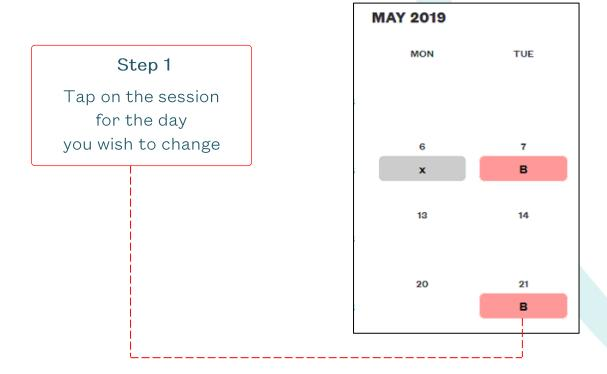


HOW DO I BOOK SESSIONS?



HOW DO I CHANGE A SESSION?

Refer to the steps above to View the Calendar.





(i) If you need help with SCOPAY or for further enquiries, please contact the School Office at your child's school.